Voya Update Q2 2024 Plan Review

Presented on August 29, 2024

your retirement



Agenda

- Summary of Plan Activity
- Voya Field Services
- Voya Updates



Summary of Plan Activity

your retirement



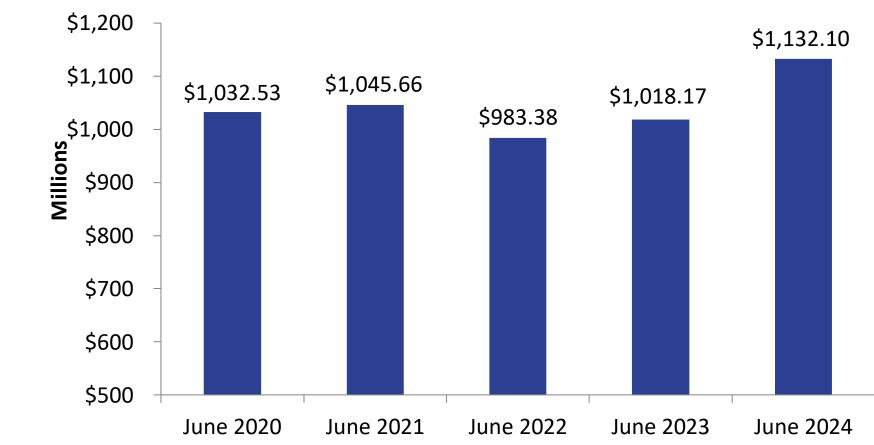
Plan Summary

Compare by Period	1 st Quarter 2024		2 nd Quarter 2024	
Beginning of Period Plan Assets	\$	1,066,949,078.48	\$	1,119,199,987.26
Contributions	\$	14,213,010.34	\$	17,330,172.14
Distributions	\$	(19,415,805.88)	\$	(20,064,961.54)
Loan Activity	\$	(80,039.98)	\$	(88,007.28)
Other Activity	\$	(206,302.43)	\$	87,966.44
Dividends	\$	1,882,210.03	\$	1,741,555.91
Appreciation/Depreciation	\$	55,865,545.98	\$	13,892,484.16
End of Period Plan Assets	\$	1,119,199,696.54	\$	1,132,099,197.09

* Difference between 3rd Quarter ending balance and 4th Quarter beginning balance is from transactions dated outside of reporting period.



Plan Assets



2nd Quarter by Year



Distributions

Type & Participants	2 nd Quarter 2023	3 rd Quarter 2023	4 th Quarter 2023	1 st Quarter 2024	2 nd Quarter 2024
Death Claims*	-\$1,434,385.63	-\$2,164,269.28	-\$3,907,225.78	-\$3,377,590.56	-\$2,039,151.82
	(19)	(26)	(58)	(77)	(51)
Excess Contributions	-\$0.00	-\$571.31	-\$2,870.23	\$0.00	\$0.00
	(0)	(2)	(1)	(0)	(0)
Hardship Withdrawals	-\$61,315.69	-\$94,955.8	-\$61,072.87	-\$157,526.17	-\$127,900.00
	(40)	(38)	(31)	(44)	(57)
Minimum Distributions	-\$511,700.12	-\$536,671.64	-\$2,788,631.57	-\$779,601.98	-\$628,577.83
	(122)	(125)	(605)	(130)	(114)
Periodic Payments	-\$972,433.61	-\$974,907.89	-\$1,350,115.51	-\$1,033,830.15	-\$1,012,394.05
	(793)	(811)	(888)	(847)	(833)
Withdrawals	-\$14,743,764.11	-\$16,939,742.33	-\$12,781,854.88	-\$16,082,323.18	-\$15,295,566.33
	(601)	(607)	(562)	(686)	(635)
NV PERS	-\$2,087,059.47	-\$2,305,710.51	-\$1,497,059.63	-\$1,362,524.40	-\$3,000,523.33
	(70)	(66)	(42)	(53)	(95)
Totals	-\$18,376,273.00	-\$23,016,828.76	-\$22,388,830.47	-\$22,793,396.44	-\$ 22,104,113.36
	(1626)	(1675)	(2187)	(1837)	(1785)



Rollovers Out – Top Institutions

State of Nevada 457 Plan

Rollover Institution	Amount		# of Rollovers	
EDWARD JONES	\$	1,262,556.85	8	
CHARLES SCHWAB AND CO. INC	\$	1,049,058.90	7	
PERSHING LLC	\$	820,228.74	2	
FIDELITY	\$	513,691.50	7	
WELLS FARGO ADVISORS	\$	412,378.07	3	
LPL FINANCIAL	\$	368,449.21	4	
SECURITY BENEFIT LIFE INSCO	\$	323,375.82	2	
EMPOWER TRUST COMPANY LLC	\$	280,953.11	10	
SYNCHRONY BANK	\$	127,468.76	1	
EQUITABLE	\$	111,233.61	1	



Rollovers Out – Top Institutions

Political Subdivisions 457 Plan

Rollover Institution	Amount		# of Rollovers
CHARLES SCHWAB	\$	477,967.82	2
AMERICAN GENERAL LIFE	\$	467,536.68	1
JPMS	\$	242,816.43	1
AMERIPRISE FINANCIAL	\$	190,271.57	2
EDWARD JONES	\$	138,963.58	1
NFS	\$	82,103.52	1
LPL	\$	17,890.55	1
URS	\$	6,159.58	1
VOYA	\$	5,000.00	1



Rollovers Out – Top Institutions

NSHE 457 Plan

Rollover Institution	Amount	# of Rollovers
ΤΙΑΑ	\$ 2,080,134.32	7
PFS INVESTMENTS	\$ 71,556.77	1
THRIVENT	\$ 26,866.69	1
ALLIANT CREDIT UNION	\$ 21,049.34	1
JPMS	\$ 14,770.36	1
CHARLES SCHWAB	\$ 8,193.70	1



Participant Account Activity

2 nd Quarter 2024 Voluntary Plan			
Beginning of Period	16,909		
New Accounts	524		
Closed Accounts	228		
End of Period	17,205		
Terminated Employees with a balance	6,066		
Terminated Employees with a balance <\$5,000	1,209		

2 nd Quarter 2024 FICA Plan			
Beginning of Period	36,735		
New Accounts	1,579		
Closed Accounts	270		
End of Period	38,044		
Terminated Employees with a balance	5,302		
Terminated Employees with a balance <\$5,000	5,108		



Voya Field Services

your retirement



Quarterly Representative Activities

	April	May	June	Total
Enrollments	114	181	206	501
Group Meetings	20	25	34	79
One-on-One Meetings	718	755	615	2,088



Voya Updates

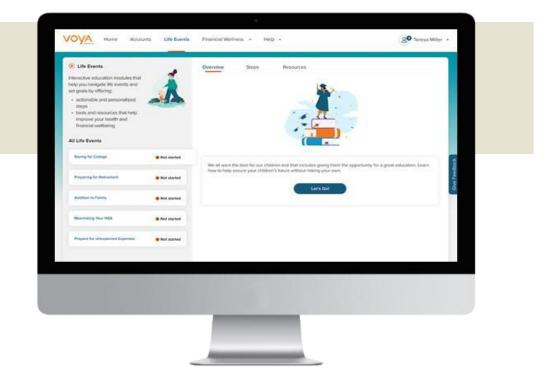
your retirement



Voya Continues to Enhance the Participant Dashboard

Participant Dashboard Enhancements Life Events Experience

Participants can engage with the Live Events experience to help track their financial milestones, such as saving for college or preparing for retirement.

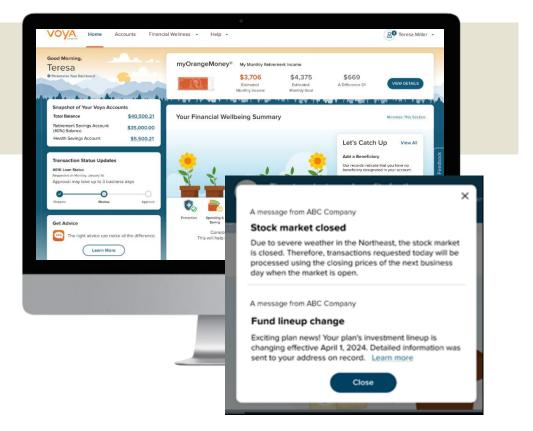




Voya Continues to Enhance the Participant Dashboard

Participant Dashboard Enhancements Display Messaging & Notifications

The dashboard will reflect messages and notifications as an overlay similar to how they have traditionally been presented in PWeb. This enhancement includes global, client, and plan-level messages/notifications.

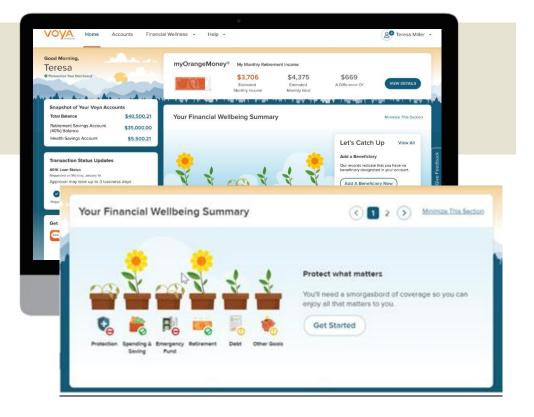




Voya Continues to Enhance the Participant Dashboard

Participant Dashboard Enhancements Dynamic Financial Wellness Summary

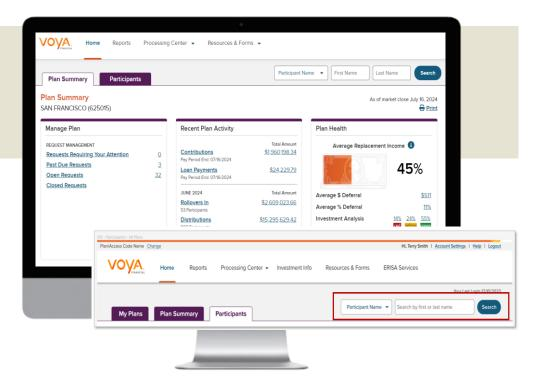
The Summary is displayed for participants who completed the Financial Wellness assessment. Flowerpot imagery represents the different Financial Wellness pillars in a fun and engaging way.





Sponsor Website Enhancements Persistent Participant Searching

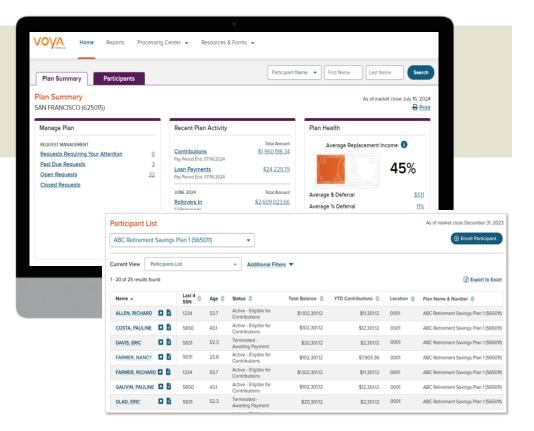
With this enhancement, the participant search function is elevated from an in-page tile to a persistent element at the top of the pages. This makes it easier for Sponsors to search for participant information without having to return to a specific page to do so.





Sponsor Website Enhancements Reorganization of the Participant Listing

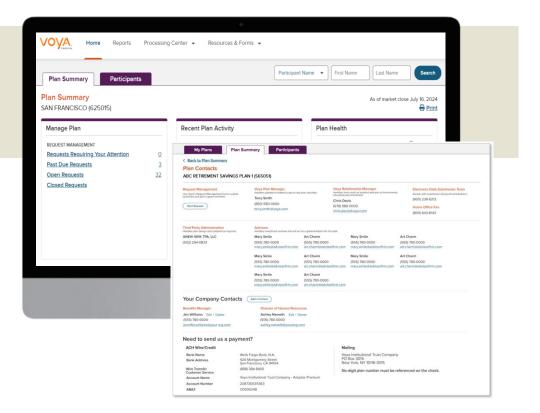
The list was reorganized to enable it to include a wider range of data, thereby reducing the need for the Sponsor to run multiple participant reports.





Sponsor Website Enhancements Redesign of the Plan Contacts Section

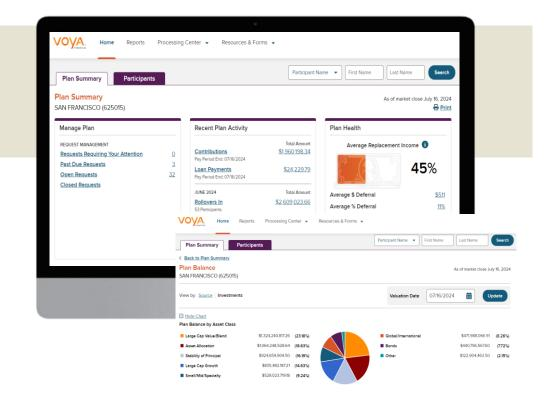
The redesign allows for expanded partner contacts and integration of the "Contacts at your Organization" page into the Plan Contacts section.





Sponsor Website Enhancements Balance Page Enhancements

The Plan Balance by Investment page now features each investment's Unit Price and Share Value within the table. This data was available in an earlier version of the page but was subsequently removed. Based on user feedback, the data has been brought back to the page.





Disclosures

- You should consider the investment objectives, risks, and charges and expenses of the variable product and its underlying fund options, carefully before investing. The fund prospectuses and information booklet containing this and other information can be obtained by contacting your local representative. Please read the information carefully before investing.
- Group annuities are intended as long-term investments designed for retirement purposes. Money taken from the annuity will be taxed as ordinary income in the year the money is distributed. Account values fluctuate with market conditions, and when surrendered the principal may be worth more or less than its original amount invested. An annuity does not provide any additional tax deferral benefit, as tax deferral is provided by the plan. Annuities may be subject to additional fees and expenses to which other tax-qualified funding vehicles may not be subject. However, an annuity does provide other features and benefits, such as lifetime income payments and death benefits, which may be valuable to you.
- Insurance products, annuities and funding agreements are issued by Voya Retirement Insurance and Annuity Company ("VRIAC"), Windsor, CT. VRIAC is solely responsible for its own financial condition and contractual obligations. Plan administrative services provided by VRIAC or Voya Institutional Plan Services LLC ("VIPS"). VIPS does not engage in the sale or solicitation of securities. All companies are members of the Voya family of companies. Securities distributed by Voya Financial Partners LLC (member SIPC) or third parties with which it has a selling agreement. All products and services may not be available in all states.
- Nevada Deferred Compensation is not affiliated with Voya.
- Registered representative of & securities offered through Voya Financial Advisors, Inc. (member SIPC)
- For Plan Sponsor Use Only

